Diagrams of the Approval Process for Course Syllabuses

Diagram 1: Approval Process for Syllabuses of Courses included into the Working Curriculum as Mandatory

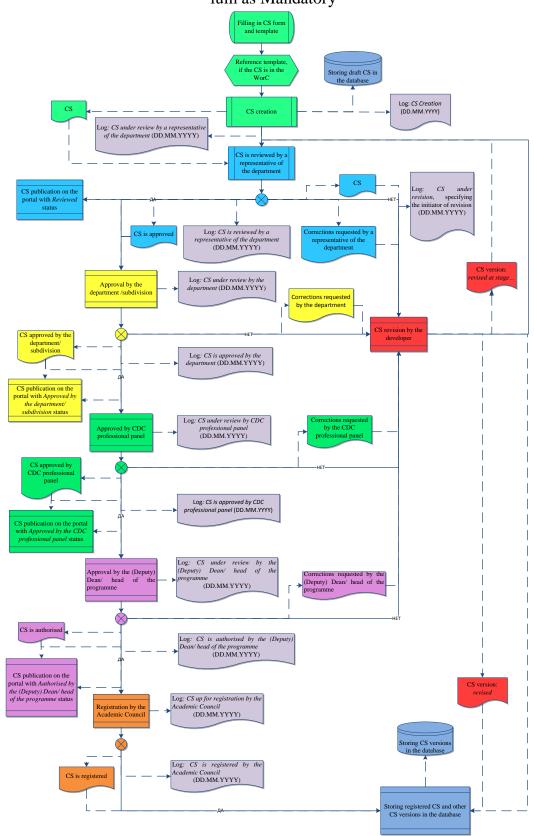


Diagram 2: Approval Process for Syllabuses of Courses included into the Working Curriculum as Elective

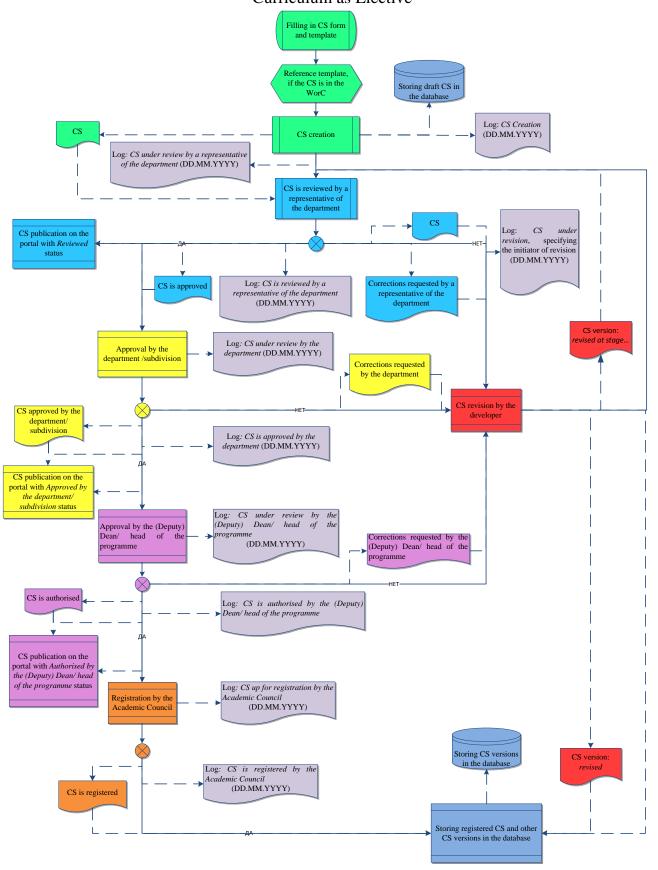


Diagram 3: Approval Process for Syllabuses of Courses included into the Working

Curriculum as Open Optional

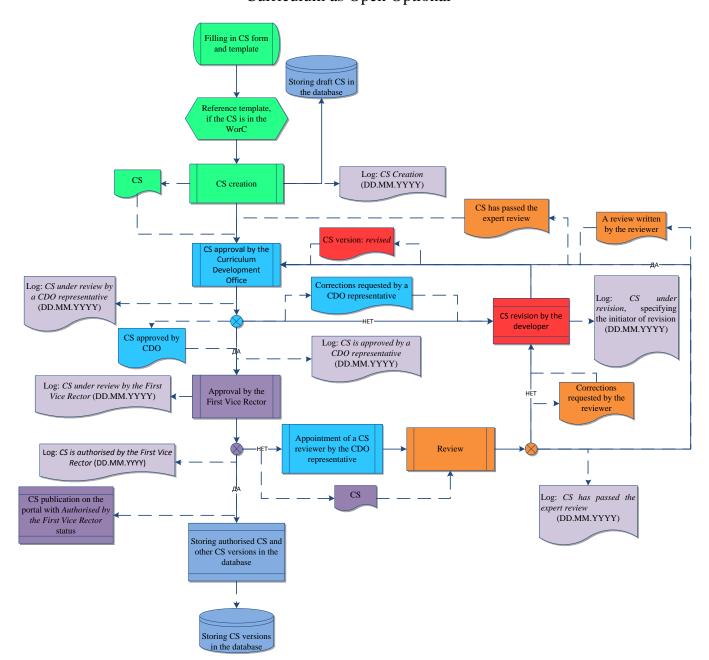
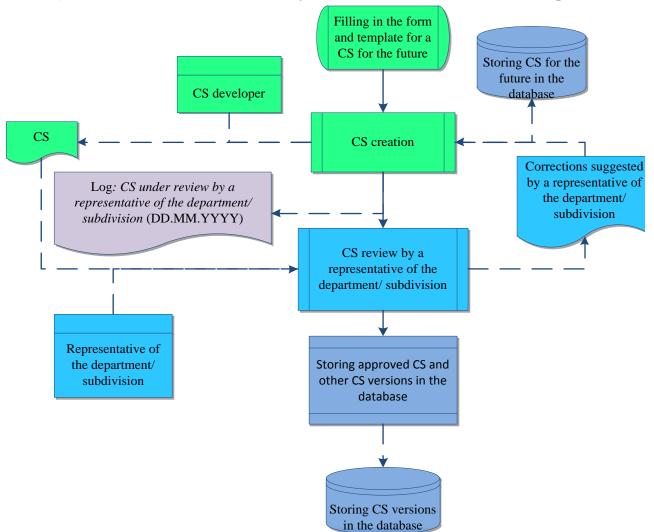


Diagram 4: Submission of a Course Syllabus for a Future Course to the Department



Storing approved CS and other CS versions in the Storing CS versions database in the database CS expiration Log: CS has expired (DD.MM.YYYY)Notifying the CS developer that CS will CS developer MS Outlook expire in a month Log: update is Log: CS was effective Notifying the CS underway on (DD.MM.YYYY) developer that CS will (DD.MM.YYYY) expire in a month CS is taken out CS development and re-approval of use CS publication on the CS publication on the portal with CS was portal with Update is effective in YYYY status underway status Filling in CS form and template

Diagram 5: Update of Course Syllabuses

Diagram 6: Re-Approval Process for Course Syllabuses that were Changed before their Period of Validity has Expired

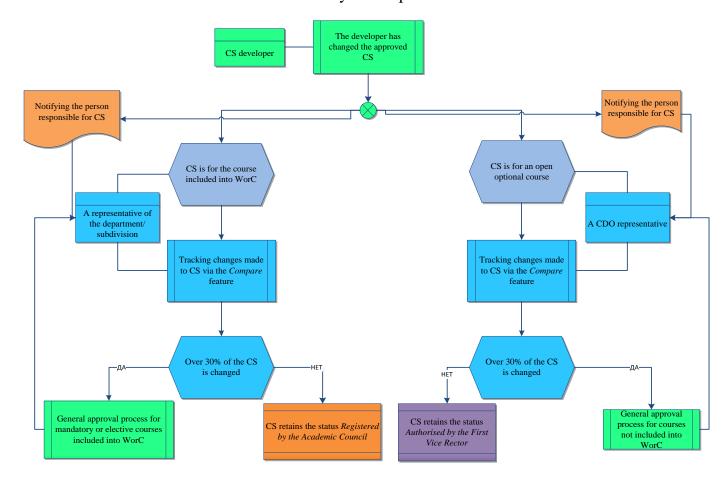


Diagram 7: Approval Process for Syllabuses of Courses for Several Departments

